



Microservice Bus Tutorial

Huabing Zhao, PTL of MSB Project, ZTE

Agenda

MSB Overview
Service Registration
Service Discovery
Example & Demo
Suggested Integration Approach
Future plan

MSB Overview-Introduction

Microservices Bus(MSB) provide a reliable, resilient and scalable communication and governance infrastructure to support Microservice Architecture including including service registration/discovery, external API gateway, internal API gateway, client SDK. It's a pluggable architecture so it can integrate with auth service provider to provide centralized Authentication & Authorization. MSB also provides a service portal to manage the REST APIs.

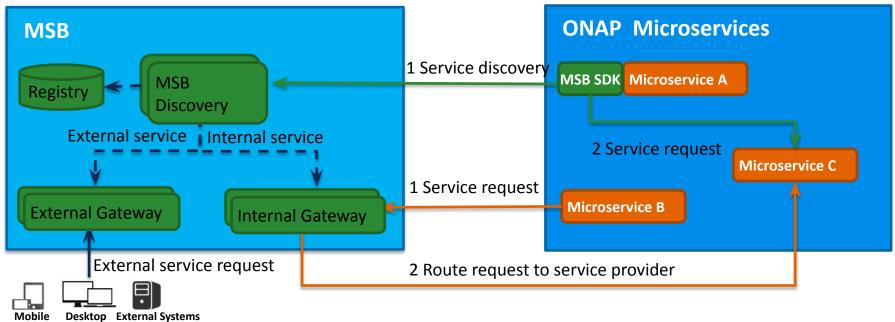
MSB doesn't depend on a specific environment. It can work in bare metal, virtual machine or containerized environment.

MSB Overview-Functionalities

Service Registration	Load Balancing			AF	Pl Gat	zeway	/	
Service Registration	TCP/UDP Forwarding		Servi	ce requ	uests st	atistic	s and a	nalysis
Service Discovery	FTP Forwarding		Pluggable Architecture					
Service Change Notification	HTTP/HTTPS Forwarding		Trans	Flov	Rate	Circuit	Auth	Other
Service Status Change Notification	WEB Socket Forwarding		Rate Limiting Flow tagging Transformation		Limiti	it Breaker	enticat	Other Plug-in Authentication
Service Healthy Check	Route dynamically update					ker	ion	

THELINUX FOUNDATION

MSB Overview-Components



Registry

Service information storage, MSB uses Consul as the service registry.

• MSB Discovery

Provides REST APIs for service discovery and registration

• API Gateway

Provide service request routing, load balancing and service governance. It can be deployed as external Gateway or Internal Gateway.

• MSB SDK

Java SDK for point to point communication

THELINUX FOUNDATION

5

Service Registration-Information Model

{	Attribute	Description
"serviceName": "catalog",	serviceName	Service Name
"version": "v1", "url": "/api/catalog/v1",	version	Service Version
"protocol": "REST",	url	the actual URL of the service to be registered
"visualRange": "1",	protocol	supported protocols: 'REST', 'UI', 'HTTP','TCP'
<pre>"lb_policy":"ip_hash", "nodes": [{ "ip": "10.74.55.66", "port": "66666", "ttl": 0 }, { "ip": "10.74.56.36", "port": "8988", "ttl": 0 }]</pre>	visualRange	Visibility of the service. External(can be accessed by external systems):0 Internal(can only be accessed by ONAP microservices):1
	path	The customized publish path of this service. If path parameter is specified when registering the service, the service will be published to api gateway under this path. Otherwise, the service will be published to api gateway using a fixed format: api/{serviceName} /{version}. The customized publish path should only be used for back-compatible.
	lb_policy	Load balancing method, Currently two LB methods are supported, round-robin and ip-hash.
	enable_ssl	True if the registered service is based on https. False if the registered service is based on http.
}	nodes	ip: the ip of theservice instance node port: the port of the service instance node ttl: time to live, this parameter is reserved for later use

Service Registration-RESTFul API

http method: POST url: http://{msb_ip}:{msb_port}/api/microservices/v1/services

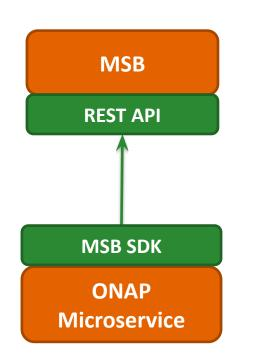
Example:

curl -X POST \

```
-H "Content-Type: application/json" \
-d '{"serviceName": "test", "version": "v1", "url": "/","protocol": "REST", "lb_policy":"round-robin","nodes": [
{"ip": "127.0.0.1","port": "9090"}]}' \
"http://127.0.0.1:10081/api/microservices/v1/services"
```

Service Registration-MSB SDK

Microservices can use MSB SDK to register themselves to MSB.



public void registerMsb() throws Exception {

```
//For real use case, MSB IP and Port should come from configuration
//file instead of hard code here
String MSB_IP="127.0.0.1";
int MSB_Port=10081;
```

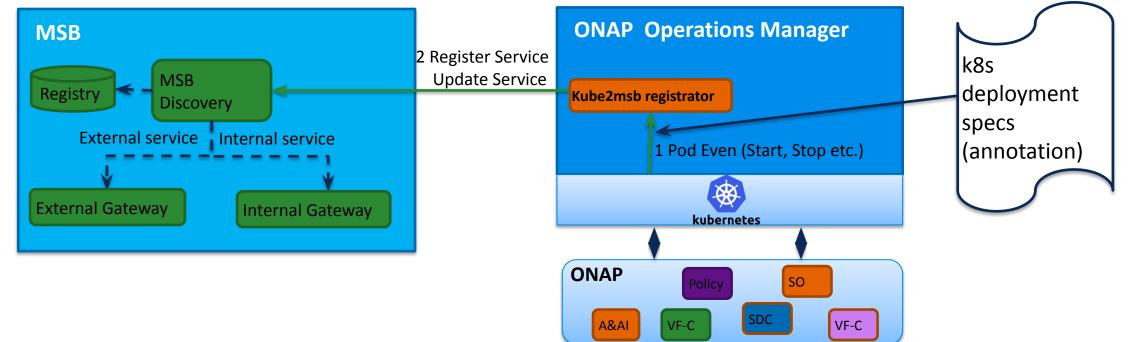
MicroServiceInfo msinfo = new MicroServiceInfo();

```
msinfo.setServiceName("animals");
msinfo.setVersion("v1");
msinfo.setUrl("/api/rpc/v1");
msinfo.setProtocol("REST");
msinfo.setVisualRange("1");
```

```
Set<Node> nodes = new HashSet<>();
Node node1 = new Node();
node1.setIp(InetAddress.getLocalHost().getHostAddress());
node1.setPort("9090");
nodes.add(node1);
msinfo.setNodes(nodes);
```

```
MSBServiceClient msbClient = new MSBServiceClient(MSB_IP, MSB_Port);
msbClient.registerMicroServiceInfo(msinfo, false);
```

Service Registration-Kube2msb Registrator



Kube2msb registrator can register service endpoints for the microservices deployed by OOM

- OOM(Kubernetes) deploy/start/stop ONAP components.
- Registrator watches the kubernetes pod event .
- Registrator registers service endpoint info to MSB. It also updates the service info to MSB when ONAP components are stopped/restarted/scaled by OOM
 THELINUX FOUNDATION

Kube2msb Registrator-Service configuration

Use Kubernetes annotations to attach service endpoint metadata to objects.

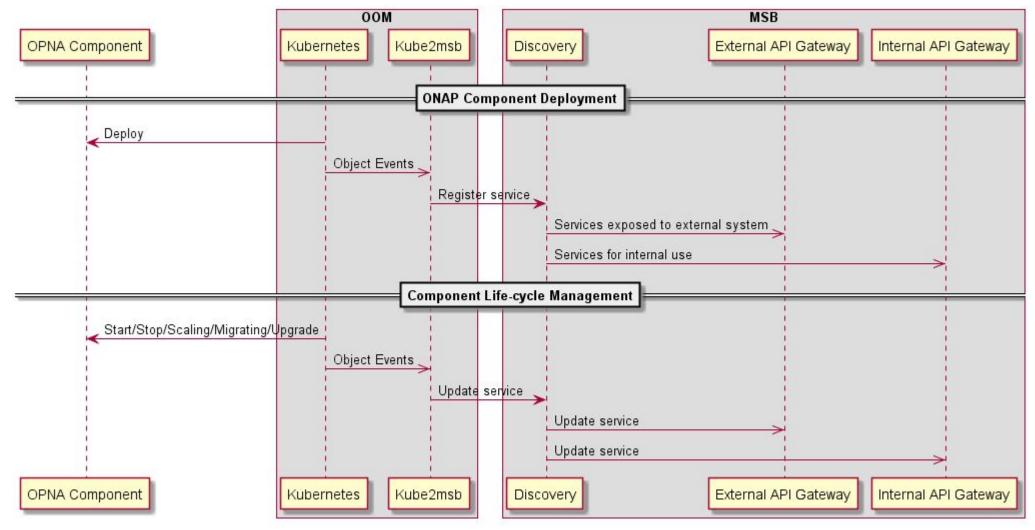
Service endpoint can be defined at Pod level or Service level

Pod level: leverage the LB capabilities of MSB to distribute requests to multiple pods

Service level: MSB send the request to service(Cluster IP), K8s dispatch the request to the backend Pod

```
apiVersion: vl
                                                          Register at service level
kind: Service
metadata:
                                                              Pod
  name: aai-service
                                                                                       Register
  annotations:
                                                                            Service
                                                                                                    MSB
    msb.onap.org/service-info: '[
                                                              Pod
          "serviceName": "aai-cloudInfrastructure",
          "version": "v1",
          "url": "/cloud-infrastructure",
                                                           Register at pod level
          "protocol": "REST",
          "lb policy": "round-robin",
                                                              Pod
          "visualRange":"1",
                                                                          Register
                                                                                                    MSB
          "enable ssl":"False"
                                                              Pod
      },
```

Kube2msb Registrator-flow chart

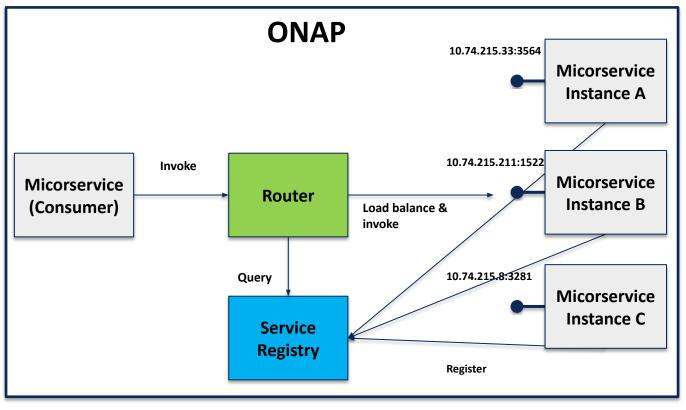


Service Discovery-Server Side Discovery

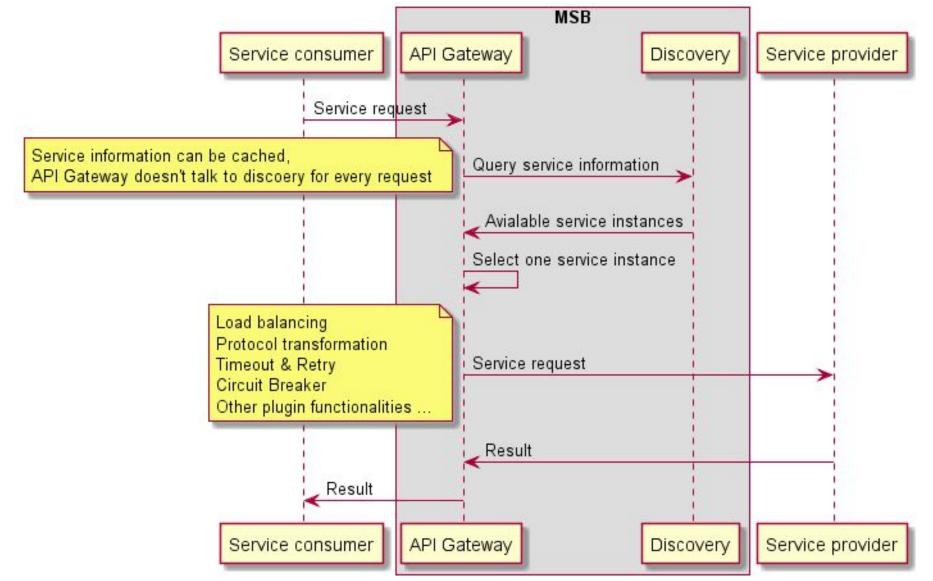
•Compared to client-side discovery, the client code is simpler since it does not have to deal with discovery. Instead, a client simply makes a request to the router.

•One more network hop is required than when using client-side discovery

Example: Curl http://msb_ip:msb_port/api/sdc/v1/catalog/resources



Service Discovery-Server Side Discovery



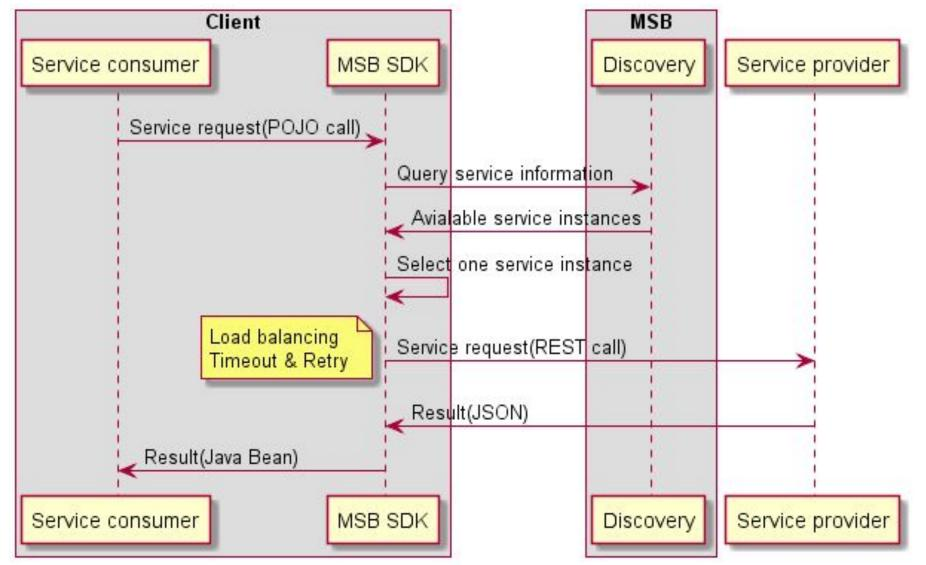
THE LINUX FOUNDATION

Service Discovery-Client Side Discovery

Microservices can use MSB SDK to discovery and access other microservices within ONAP.



Service Discovery-Client Side Discovery



THELINUX FOUNDATION

Example & Demo-Without 00M

Start MSB services

1. Run the Consul dockers. sudo docker run -d --net=host --name msb_consul consul:0.9.3

2. Run the MSB dockers. Login the ONAP docker registry first: docker login -u docker -p docker nexus3.onap.org:10001

sudo docker run -d --net=host --name msb_discovery nexus3.onap.org:10001/onap/msb/msb_discovery sudo docker run -d --net=host -e "ROUTE_LABELS=visualRange:1" --name msb_internal_apigateway nexus3.onap.org:10001/onap/msb/msb_apigateway

Explore the MSB portal.

http://127.0.0.1/msb

Register and test your REST service with MSB via curl <u>https://wiki.onap.org/display/DW/MSB+Test+Environment+Setup</u>

Example & Demo-Within OOM

□ Precondition

Have kubernetes cluster, kubectl and helm installed. Login the ONAP docker registry first: docker login -u docker -p docker nexus3.onap.org:10001

Download oom from ONAP gerrit

git clone https://gerrit.onap.org/r/oom

Install MSB and Kube2MSB registrator

cd ~/oom/kubernets/config ./createConfig.sh -n onap cd ~/oom/kubernetes/oneclick/ ../createAll.bash -a msb -n onap ./createAll.bash -a kube2msb -n onap

Install AAI for testing./createAll.bash -a aai-n onap

$\hfill\square$ Open the MSB IAG portal in the browser

You are able to see the registered AAI services at http://\${Node_IP}:30080/msb

Suggested Integration approach-minimum impact to existing codes

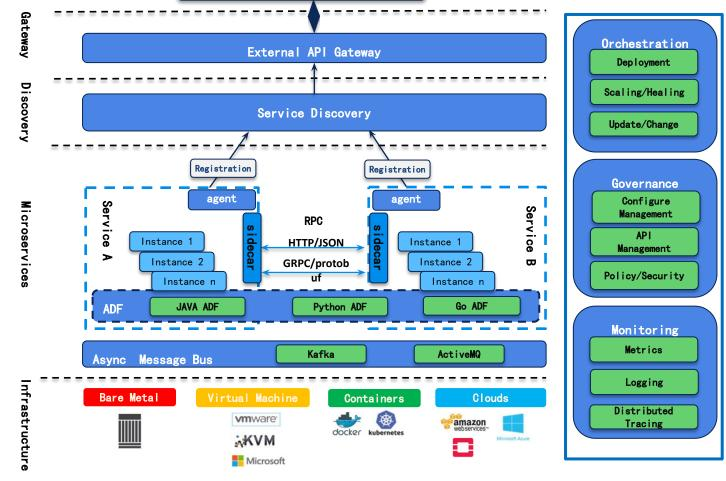
Automatically MSB registration by OOM Kube2MSB

Access services via MSB Internal API Gateway

Follows the standard URI structure http://[host]:[port]/api/{service name}]/v{version number}/{resource}

https://wiki.onap.org/display/DW/RESTful+API+Design+Specification

The way going forward-OMSA (ONAP Microservice Architecture)



19

OMSA is the vision of ONAP Microservice Architecture to support carrier-grade requirements of ONAP microservices, which includes service registration/discovery, service communication, API gateway, service orchestration, service governance and service monitoring, etc.

Next step: Investgate Istio service mesh and integrate Istio into OMSA when it's production ready.

THELINUX FOUNDATION Note: this diagram is a functional view of OMSA, which is not mapped to specific projects