

MSB(Microservice Bus) Deep Dive

Huabing Zhao ZTE, System Engineer, Network Management & Service, OPEN-O Common Service PTL zhao.huabing@zte.com.cn

Agenda

- Current Challenges and MSB Solutions
- MSB Architecture & Features
- API & Example

Problem being Solved

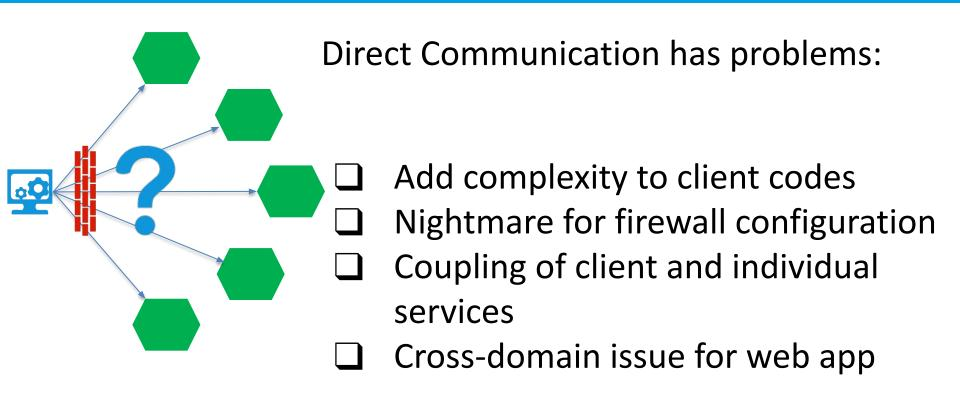
 How do the clients application access the back end services?

 How do the client or another service - discover the location of a service instance?

 How to enforce centralized authentication and authorization?

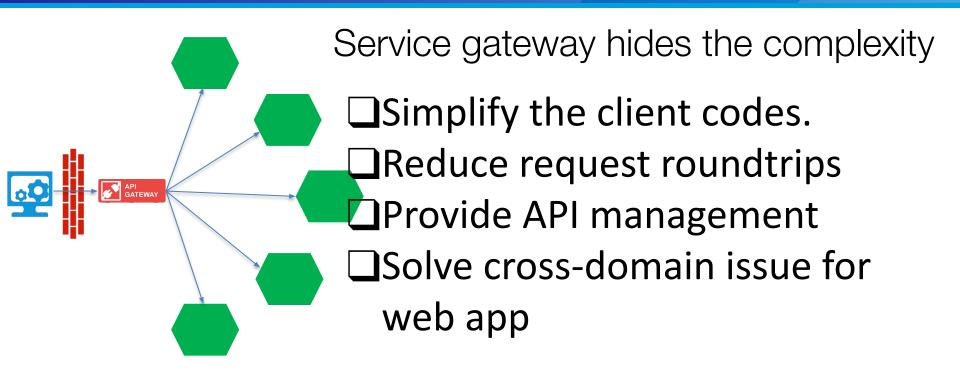


Problem: How do Clients Access Back End Services?



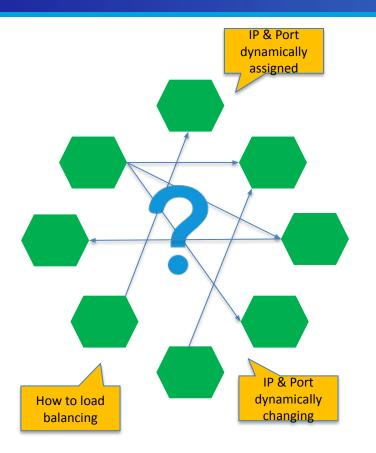


Solution: Service Gateway





Problem: How to find the service?



In order to access a service, you need to know the exact endpoint(IP & Port)

"Traditional" application

- ☐Service endpoint doesn't change a lot
- Consumer can get the endpoint from configuration files

Microservice application

- The IP & port is dynamically allocated
- IP & port changes along with the scaling/ updating/ self-healing of service instances



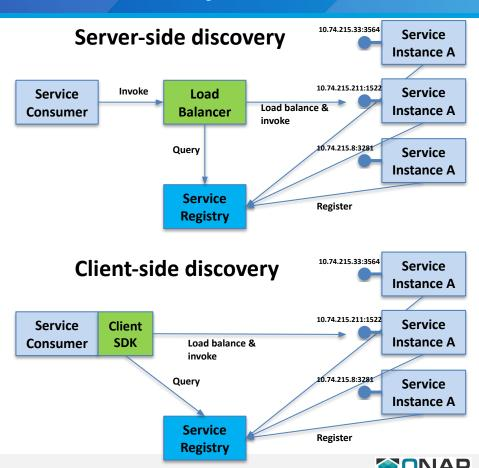
Solution: Service Registration & Discovery

Service Registration:

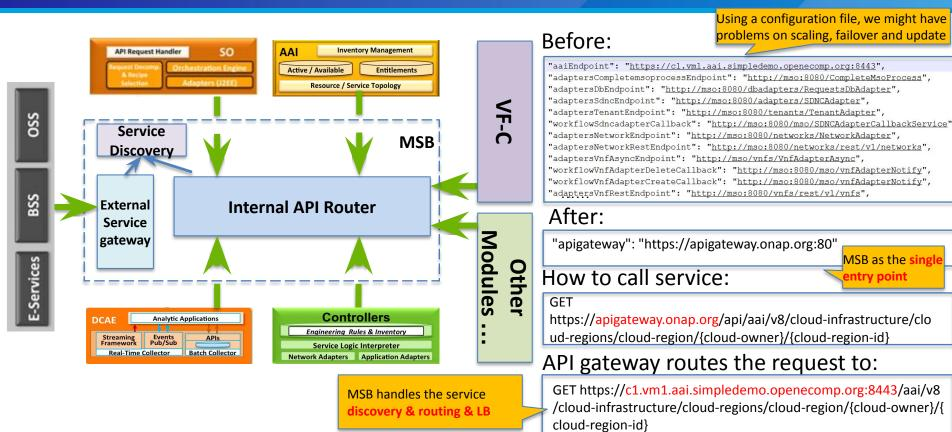
- Service providers register themselves to the registry when start up
- Update service information when service instances change

Service Discovery:

- Service consumers query registry to find the locations of service
- Two approaches: Server-side discovery & Client-side discovery



MSB Solution for ONAP: Service Discovery & Routing

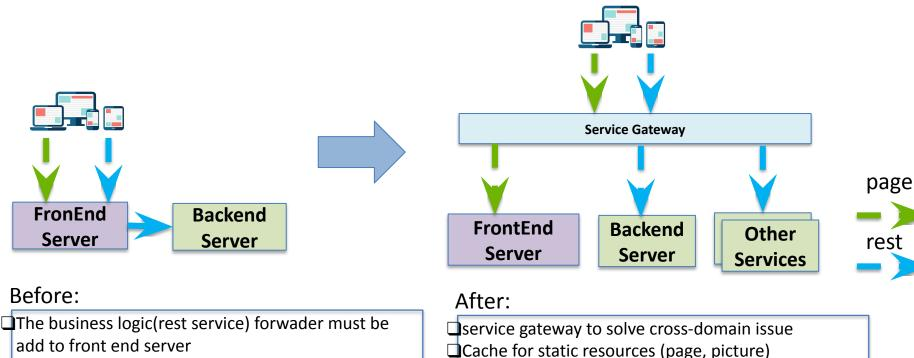




MSB Solution for ONAP: Reverse Proxy

■Solve the cross-domain issue cause coupling of

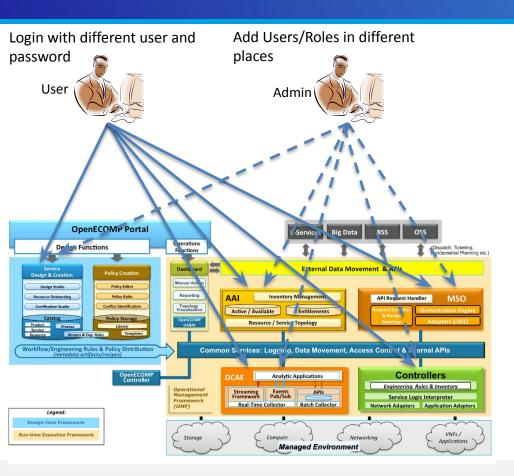
business logic and UI pages



Clearer boundary between UI and business logic



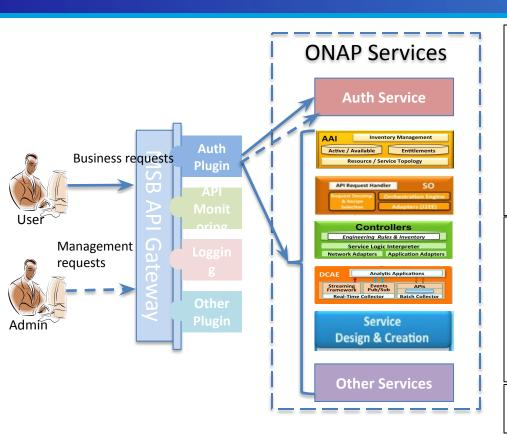
Decentralized Authentication & Authorization



- No centralized authentication
- No centralized authorization
- No centralized user management
- •There are at least 13 user/password combos that are used by the test automation to perform anything



MSB Solution: Centralized Auth with Plugin(SSO)



Centralized Authentication

- 1. User send a service request to MSB API Gateway
- 2. MSB API Gateway auth plugin check the auth token
- 2.1 If a valid token exist, MSB API Gateway forward the request to the destination service provider
- 2.2 If not, MSB API Gateway forward the request to the Auth Service, and redirect user request to login page
- 2.3 Auth service create a token after user login with valid name and password, send the token back to user agent(browser)

Centralized Authorization(Assuming user already login)

- L. User send a service request to MSB API Gateway
- MSB API Gateway auth plugin send the user token and request(Http method + Resource url) to Auth Service to check if user has the permission to access the resource
- 2.1 If user has the permission, MSB API Gateway forward the request to the destination service provider
 - 2.2 If not, MSB return operation not allowed error to user

Centralized User, Role and Permission Management

Centralized in the Auth Service

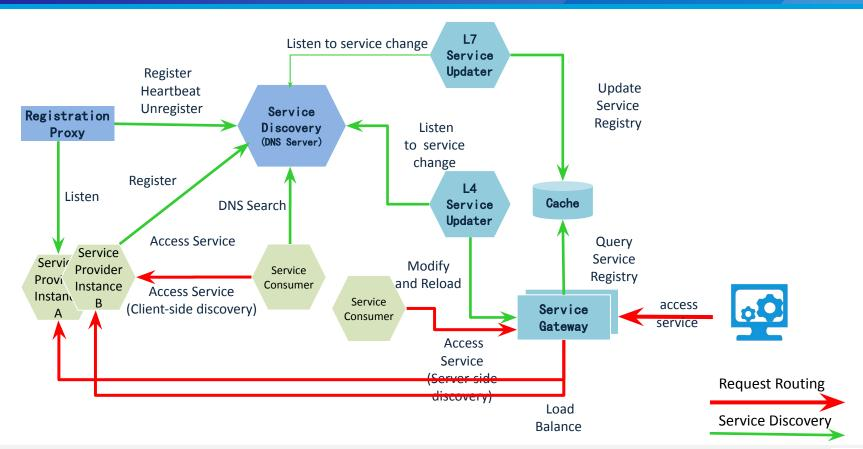
Note: Auth Service is not in the scope of MSB



Agenda

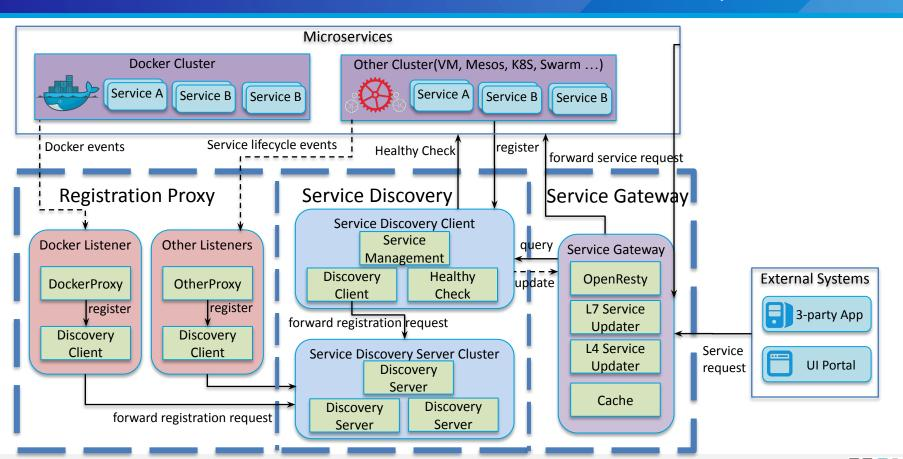
- Current Challenges and MSB Solutions
- MSB Architecture & Features
- API & Example

OPEN-O Microservice Solution: High Level Architecture



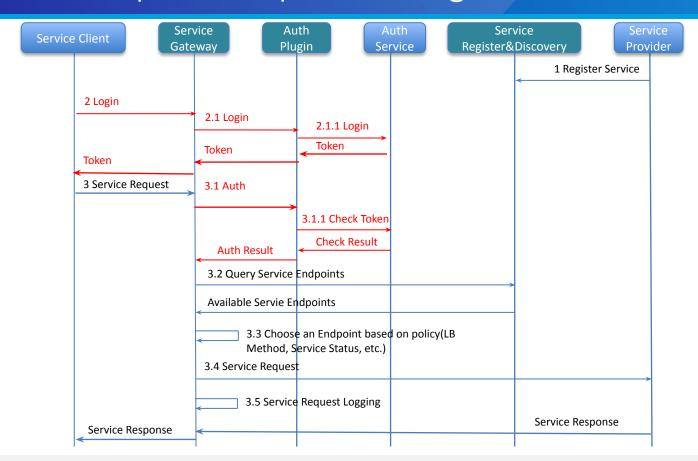


OPEN-O Microservice Solution: MSB Components



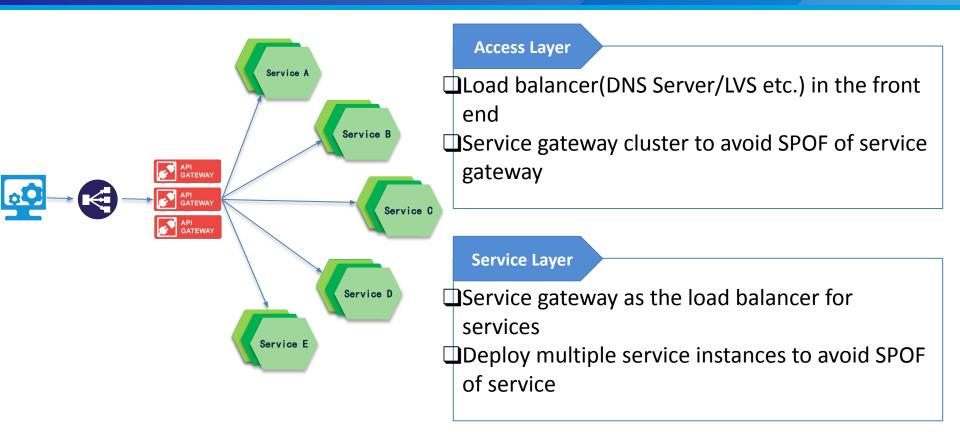


Service Request Sequence Diagram

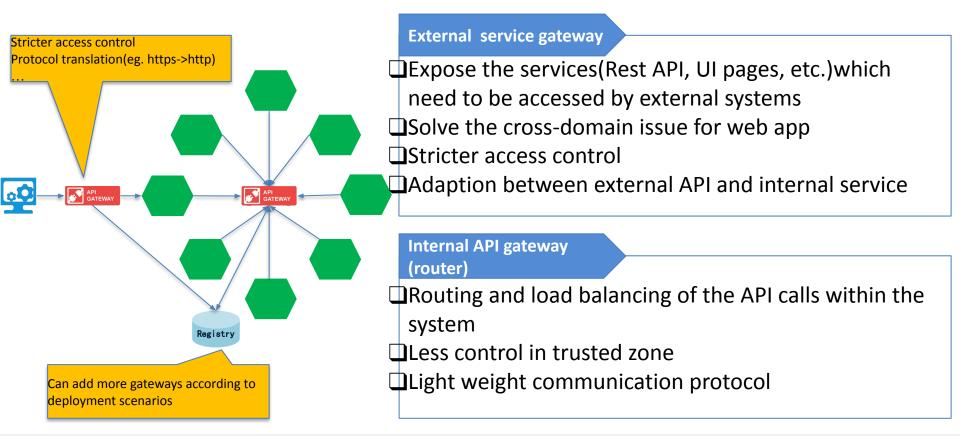




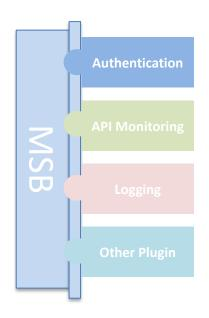
MSB Features-High Availability



MSB Features-Separated gateway for External and Internal Routing

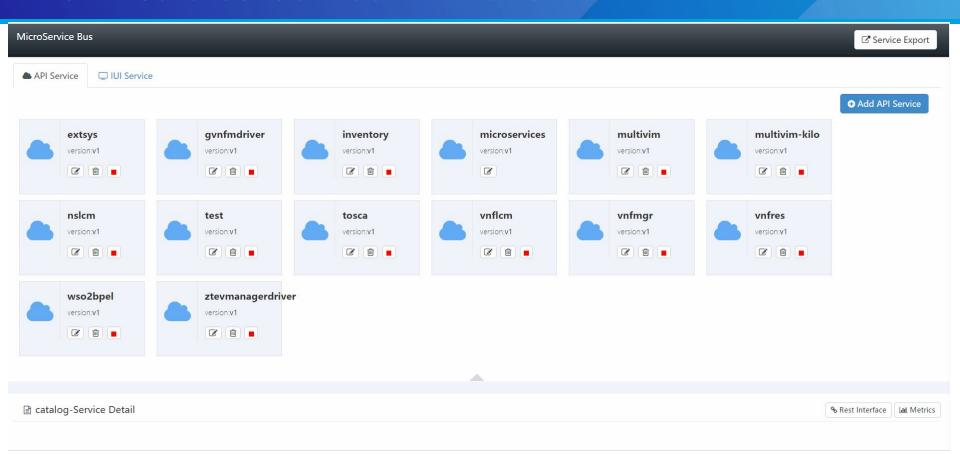


MSB Features-Extendability

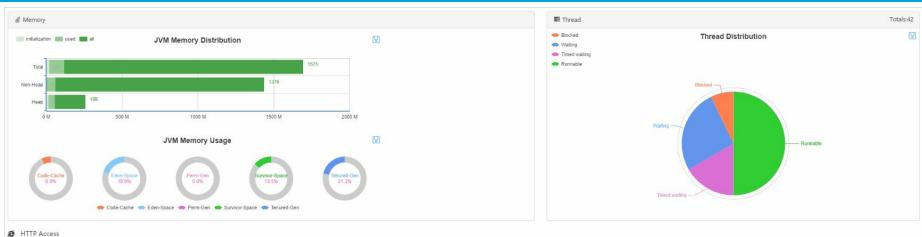


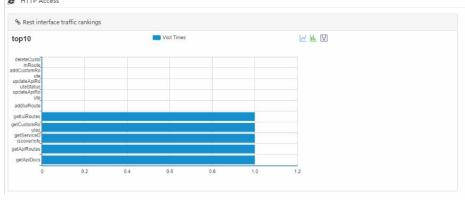
- Extendable architecture for adding functionality
 - Auth: add auth to APIs, integrated with Openstack keystone
 - Driver routing: add driver specify routing logic for devices
 - Logging: API calling logging
 - Service health monitoring
 - ACL,API Analytics,Transformations
 - Anything: new functionality can be added on demand by plugins

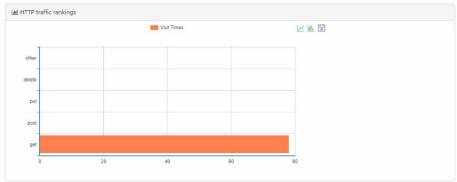
MSB Features-Service API Portal



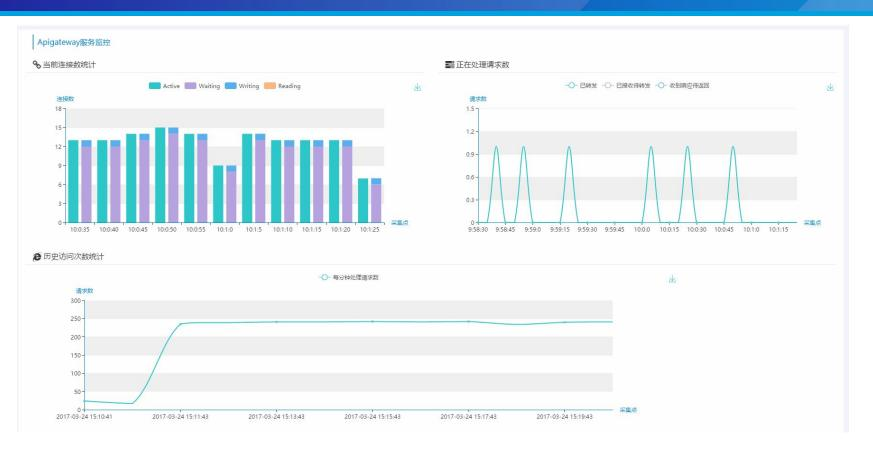
MSB Features-Service Healthy Monitoring







MSB Features-API Monitoring



Agenda

- Current Challenges and MSB Solutions
- MSB Architecture & Features
- API & Example

Quick Example

- Start MSB using docker sudo docker run -p 80:80 -d --name msb openoint/common-services-msb
 Register service curl -X POST \
 -H "Content-Type: application/json" \
 -d '{"serviceName": "weather", "version": "v1", "url": "/openoapi/weatherexample", "protocol": "REST", "nodes": [{"ip": "10.0.2.15", "port": "9090", "ttl": 0}]}' \
 "http://127.0.0.1:80/openoapi/microservices/v1/services"
- Make request curl -i -X GET \ http://127.0.0.1/openoapi/weather/v1/Middletown



MSB Resource Address Specification

Service type	Туре	Query String
API Service Specification	[host]:[port]/openoapi/[ServiceName]/[ServicesVersion]/[PathInfo]	queryparam1=xxx, queryparam2=xxx
Content Service Specification	[host]:[port]/openoui/[PathInfo] Openoapi and openoui could be modified to api and ui	None

Attribute	Туре	Description
ServiceName	String	A unique name for the service. For GSO, SDNO and NFVO, service name should include the project name as well as the microservice name to ensure uniqueness, example: 'sdno-l3vpnService' For O-Common and Common-Tosca, the project name is not necessary in the service name, example: 'catalog'
ServicesVersion	String	The version of service, the version should begin with 'v', plus a number or major version number period minor version number
PathInfo	String	Path information for the resource

Example:

log API Service http://127.0.0.1/openoapi/log/v1/syslogs?id=101&filter=admin&count=50

UI Service http://127.0.0.1/openoui/log/index.html



Service Registration API

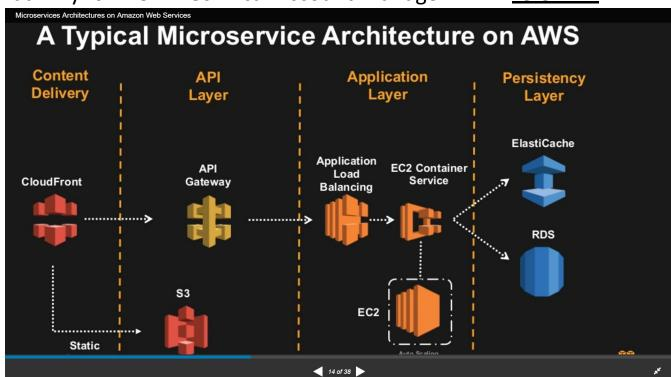
Operation	Register service to the Microservice Bus		
URL	/openoapi/microservices/v1/services		
Verb	POST		
Request			

Parameter	Mandatory	Parameter type	Data Type	Default	example	Description
Body	Υ	Body	JSON String		{ "serviceName": "catalog", "version": "v1", "url": "/openoapi/catalog/v1", "protocol": "REST", "visualRange": "1", "nodes": [Described in the below table
createOrUpdate	N	Query	boolean	true		true: create new instances or replace the old instances if the instance with the same service name, ip and port exist false: create new instances and remove all the old instances with the same service name



AWS Microservice Architecture Reference1

2016.9: Microservices Architectures on Amazon Web Services Adam Lynch – Snr. Technical Account Manager <u>refer link</u>

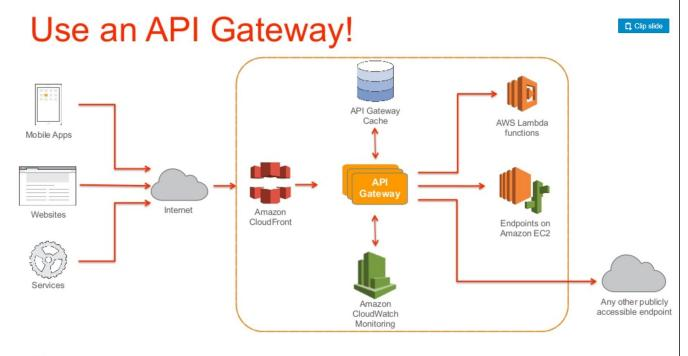


A Typical Microservice Architectur e on AWS S3 CloudFront EC2 Application Load Balancing Static Content Content Delivery API Layer Application Layer Persistency Layer API Gateway EC2 Cont Service Auto Scaling Group DynamoDB



AWS Microservice Architecture Reference2

I Love APIs 2015: Microservices at Amazon Chris Munns, Amazon – AWS Solution Architect <u>refer link</u>



Establishing a pattern for services and clients It's important that the organization isn't reinventing the wheel on every new service: • How are clients going to communicate? • What cross service authorization requirements are there? • How do services prevent abuse? • How do you quickly build clients against a service? • How do services handle discovery of others services and resources?

Use an API Gateway! Internet Mobile Apps Websites Services API Gateway AWS Lambda functions API Gateway Cache Endpoints on Amazon EC2 Any other publicly accessible endpoint Amazon CloudWatch Monitoring Amazon CloudFront





Thank You

www.onap.org